## FLOOD RESPONSE

# 4

### **Indus Hospital Health Network**

1 Aug 2022 - 9 Feb 2023

Number of Patients Enrolled 373,947
No data

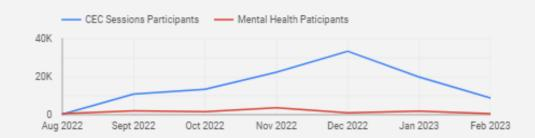
Number of Camps 1,877 No data

CEC Sessions Participants 109,064
No data

Mental Health Paticipants 11,955
No data

Restaurant No data

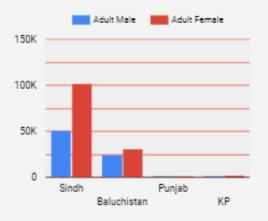
#### **Community Engagement**

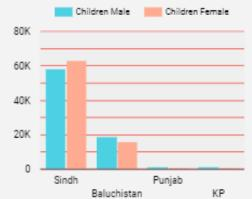


#### **Camps Oraganised by Province**



#### Patients Enrolled by Age & Gender





#### Major Diseases by Province

Province	Diarrh ea •	Acute Respirat ory Infection (ARI)	Skin Infection 8	Urinary Tract Infection (UTI)	Gastroen teritis	Malaria	Other Diseases
Sindh	20,067	56,714	43,571	9,523	8,911	8,115	138,267
Baluchistan	5,502	14,413	7,364	789	2,437	24,824	27,480
KP	361	847	871	195	123	236	3,002
Punjab	243	549	498	131	329	463	2,230
Grand total	26,173	72,523	52,304	10,638	11,800	33,638	170,979